District 39 W IDAHO

-1

-2 2.5--3

2015-2016

-1.5

As of June 2020 Cumulative

-2

2019-2020

-2

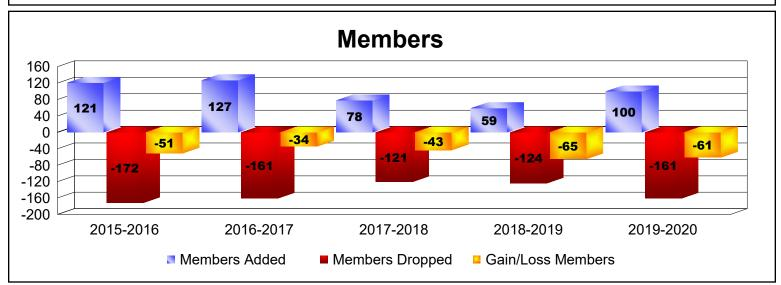
Year	New Clubs	Dropped Clubs	Gain/ Loss Clubs	New Members	Charter Members	Reinstate Members	Transfer Members	Total Member Added	Total Members Dropped	Gain/ Loss Members
2015-2016	0	-1	-1	107	2	5	7	121	-172	-51
2016-2017	1	-3	-2	88	29	4	6	127	-161	-34
2017-2018	0	0	0	66	2	6	4	78	-121	-43
2018-2019	0	-2	-2	52	2	3	2	59	-124	-65
2019-2020	0	-2	-2	67	8	13	12	100	-161	-61
Average	0	-2	-1	76	9	6	6	97	-148	-51
Clubs										
0.5			1							
-0.5	0	-1			0 0	0	0	-0		

-2

-3

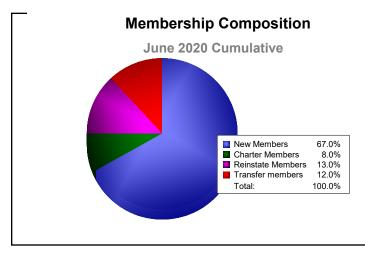
2016-2017

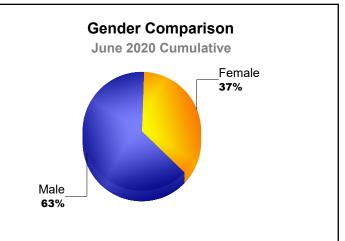
New Clubs



2017-2018

Dropped Clubs





-2

-2

2018-2019

Gain/Loss Clubs

District 39 W OREGON

